

Research Bank Journal article

Breaking the double-edged sword of effort/trying hard : Developmental equilibrium and longitudinal relations among effort, achievement, and academic self-concept Marsh, Herbert W., Pekrun, Reinhard, Lichtenfeld, Stephanie, Guo, Jisei, Arens, A. Katrin and Murayama, Kou

© American Psychological Association, 2016. This paper is not the copy of record and may not exactly replicate the authoritative document published in the APA journal. The final article is available, upon publication, at: <u>https://doi.org/10.1037/dev0000146</u>

This MS is the final prepublication (open access) version of the published article:

Marsh, Herbert W., Pekrun, Reinhard, Lichtenfeld, Stephanie, Guo, Jiesi, Arens, A. Katrin, & Murayama, Kou. (2016). Breaking the Double-Edged Sword of Effort/Trying Hard: Developmental Equilibrium and Longitudinal Relations among Effort, Achievement, and Academic Self-Concept. *Developmental Psychology*, *52*(8), 1273-1290.

This article may not exactly replicate the final published version in the journal. It is not the copy of record and readers are encouraged to obtain the copy of record through their university or local library using the article's DOI (digital object identifier).

Breaking the double-edged sword of effort/trying hard: Developmental equilibrium and longitudinal relations among effort, achievement, and academic self-concept.

Ever since the classic research of Nicholls (1976) and others, effort has been recognized as a double-edged sword: while it might enhance achievement, it undermines academic self-concept (ASC). However, there has not been a thorough evaluation of the longitudinal reciprocal effects of effort, ASC, and achievement, in the context of modern selfconcept theory and statistical methodology. Nor have there been developmental equilibrium tests of whether these effects are consistent across the potentially volatile early-to-middle adolescence. Hence, focusing on mathematics, we evaluate reciprocal effects models (REMs) over the first 4 years of secondary school (grades 5-8), relating effort, achievement (test scores and school grades), ASC, and ASC × Effort interactions for a representative sample of 3,144 German students (Mage = 11.75 years at Wave 1). ASC, effort, and achievement were positively correlated at each wave, and there was a clear pattern of positive reciprocal positive effects among ASC, test scores, and school grades-each contributing to the other, after controlling for the prior effects of all others. There was an asymmetrical pattern of effects for effort that is consistent with the double-edged sword premise: prior school grades had positive effects on subsequent effort, but prior effort had nonsignificant or negative effects on subsequent grades and ASC. However, on the basis of a synergistic application of new theory and methodology, we predicted and found a significant ASC × Effort interaction, such that prior effort had more positive effects on subsequent ASC and school grades when prior ASC was high—thus providing a key to breaking the double-edged sword.

Our focus is on a longitudinal reciprocal effects model (REM) of the temporal ordering of academic effort, achievement, and academic self-concept (ASC) over the

potentially volatile early to-middle adolescent period. In pursuit of this aim, we introduce a developmental equilibrium hypothesis that posits the consistency of related effects over early-to-middle adolescence, and test it on the basis of longitudinal data. More specifically, in relation to a priori predictions, we formally test developmental equilibrium as the invariance of effects across four waves of data, providing a formal test of the hypothesis that the selfsystem attains a developmental balance. For the present purposes we focus specifically on the school subject domain of mathematics, which was the basis of the secondary database that we used, noting that the math domain is relevant as an important school subject, and also because of the related psychological processes we are studying, in that effort is likely to be needed to master the skills to be learned.

Self-concept, one of the oldest constructs in psychology, is an important psychological construct that is fundamental to psychological well-being and that facilitates the attainment of personal goals such as educational attainment (Marsh, 2007b). Particularly in developmental and education settings, a positive ASC is both a highly desirable goal and a means of facilitating subsequent academic accomplishments, academic achievement, subject choice and coursework selection, interest, positive emotions, academic persistence, and longterm educational attainment (Chen, Yeh, Hwang, & Lin, 2013; Goetz, Frenzel, Hall, & Pekrun, 2008; Guay, Larose, & Boivin, 2004; Marsh, 2007b; Marsh & Craven, 2006; Pekrun, 2006; Pinxten, De Fraine, Van Damme, & D'Haenens, 2010). For example, Marsh and Yeung (1997; see also Parker, Marsh, Ciarrochi, Marshall, & Abduljabbar, 2014) found that ASCs predicted future coursework selection better than did academic achievement. Moreover, Marsh and O'Mara (2008, 2010) found that ASCs predicted long-term educational attainment five years after high school graduation, better than did school grades, IQ, standardized tests, or socioeconomic status.

In the present investigation we briefly review the extensive literature and the wellestablished support for the REM of relations between achievement and ASC. We then explore alternative theoretical perspectives on effort as a potential mediator of the reciprocal effects relating ASC and achievement. More specifically, we focus on the roles that effort, trying hard, and attributions for success and failure have on the reciprocal relations between achievement and ASC, and integrate important early research on this topic by Nicholls (1976, 1978, 1979, 1984), Covington and Omelich (1979, 1984); Marsh (1984), and Dweck (2006; Dweck & Leggett, 1988; Mueller & Dweck, 1998).

REMs of Relations Between Achievement and ASC: What Is the Role of Effort? REMs of ASC and Achievement

Although a growing body of research (e.g., Huang, 2011; Marsh, 2007b; Marsh, Kuyper, et al., 2014; Marsh et al., 2015; Marsh & Martin, 2011) shows that ASC and academic achievement are substantially correlated, this does not address the critical question of the temporal ordering of these two constructs. Traditional approaches to this issue (Calsyn & Kenny, 1977; also see Marsh, 1990) have taken an "either-or" approach—either prior achievement leads to subsequent ASC (a skill development model) or prior ASC leads to subsequent achievement (a self-enhancement model). However, integrating theoretical and statistical perspectives, Marsh (1990) argued for a dynamic REM that incorporates both the skill development and self-enhancement models, such that both ASC and achievement are causes and also effects of each other. Following from this classic demonstration of the REM (Marsh, 1990), there have been increasingly sophisticated developments in the statistical methodology measures used to test the REM, and substantial support has been garnered for the generalizability of the findings over age, nationality, different self-concept instruments, and different ways of measuring achievement (Guay, Marsh & Boivin, 2003; Marsh & Craven, 2006; also see meta-analyses by Huang, 2011; Valentine, DuBois, & Cooper, 2004).

What Is the Role of Effort in REMs of ASC and Achievement?

How does academic effort fit into the REM of relations between academic achievement and ASC over time? Students who have higher ASCs tend to be willing to invest more effort into their academic work (Levpušček, Zupančič, & Sočan, 2013). Similarly, Trautwein, Lüdtke, Marsh, et al. (2009) argue that different theoretical perspectives on competence beliefs (e.g., self-concept, self-efficacy, expectancy beliefs) all suggest that "people who are confident of their competence in a specific field are more likely to invest effort, to persist, and to succeed than are people with less belief in their competence" (p. 1116). We also note that their juxtaposition addresses both cognitive (selfconcept) and behavioral (effort) components of motivation (see Martin, 2010) that are posited to facilitate learning. Hence, increased effort could reasonably be one of the most important processes through which ASC leads to enhanced achievement (e.g., Marsh & Craven, 2006)—particularly with school grades, which have potential to be more responsive to effort than are standardized test scores. Thus, Trautwein, Lüdtke, Roberts, et al. (2009) reported that the positive effects of ASC on subsequent school grades are mediated, in part, by conscientious and persistent homework effort, even after controlling for prior achievement. This would suggest that ASC should lead to increased effort, which, in turn, would lead to better achievement. However, this was not actually tested with a REM, as

achievement was the only variable measured in more than one wave. Furthermore, other work by this research group (e.g., Trautwein, Schnyder, et al., 2009) demonstrates that relations over multiple waves of data vary as a function of how homework is measured. Thus, a REM with perceived time on homework tasks (in minutes), homework effort (a multi-item scale, e.g., I always finish my homework) and school grades, showed that, while the effect of prior homework effort on subsequent school grades was positive, the effect of prior homework time was negative. Trautwein, Schnyder, et al. suggested that the negative effect of time was plausible, in that more able students require less time to complete a particular homework task; the negative effect might reflect inefficient, unmotivated work styles. However, this result might also reflect the focus of their study on specific homework tasks assigned by the teacher, rather than on more general study time and out-of-school learning activities. Hence, the effect of homework effort could be positive or negative, depending on the nature of the construct, and might be idiosyncratic to a focus on homework, as opposed to more general expenditure of effort on other study and out-of-school learning activities.

Pinxten, Marsh, De Fraine, Van Den Noortgate, and Van Damme (2014) asked how a more general measure of "perceived math effort expenditure" (e.g., I put a lot of effort into mathematics; I work hard for mathematics) is related to ASC and achievement. They noted a number of cross-sectional studies showing that ASC and effort are positively related, but emphasized the importance of longitudinal REMs that go beyond mere correlational/cross-sectional studies, lamenting that "empirical research focusing on antecedents and consequences of academic effort expenditure as an educational outcome on its own is rather scarce" (p. 5). In their longitudinal REM study spanning five years (Years 3–7), they found that prior achievement, and especially ASC, had negative effects on subsequent effort after controlling for prior effort, whereas effects of prior effort tended to have negative effects on subsequent achievement and ASC. Although ASC and achievement were reciprocally related, achievement had positive effects on subsequent ASC but negative effects on subsequent effort.

Effort as a double-edged sword

In addressing the complex relation between effort and ASC, Nicholls (1976, 1978, 1979, 1984, 1989), Covington and Omelich (1979, 1984) and others have suggested that increased academic effort is a double-edged sword. Increased effort and trying hard are seen as leading to academic success, and are valued by teachers, parents, and students themselves. However, effort and trying hard potentially undermine ASC, particularly when followed by failure. Covington's self-worth theory (Covington, 1984, 1992, 1998) argues that students strive to maintain a sense of self-worth in academic settings by protecting their ASC. Therefore, particularly if failure is a likely outcome—a possibility that might be signaled by low ASCs—students might not try hard, because trying hard and failing would further undermine their subsequent ASCs.

In classic developmental research, Nicholls (1978) showed film clips to young children and then interviewed them about the films. On the basis of their responses, he ascertained the age/developmental level at which children could distinguish between ability and effort, and fully differentiate them as separate causes of outcomes. Nicholls (1976, 1979, 1984) posited that ASC is positively related to attributing academic success to ability (success/ability attributions), but negatively correlated with success/effort attributions. Likewise, he reasoned that ASC should correlate negatively with failure/ability attributions but positively with failure/effort attributions. However, Marsh (1984; Marsh, Cairns, Relich, Barnes, & Debus, 1984) questioned the logical basis of this claim in relation to attributions, suggesting that it might reflect a methodological detail that was idiosyncratic to Nicholls' research. Specifically, Nicholls used a forced-choice format, which forced ability and effort attributions to be negatively correlated. Even in his interview study, which was not based on a forced-choice measurement instrument (Nicholls, 1978), ability and effort were experimentally manipulated in the film clips so as to be uncorrelated. Marsh, Cairns, et al. emphasized the contrasting conclusion reached by Covington and Omelich (1979, 1984): that students will choose ability over effort, but would prefer to have both. Consistently with this alternative perspective, using separate Likert scales to measure attributions of success to ability and effort, Marsh, Cairns, et al. showed that these attributions were positively correlated, and that both were positively correlated to ASC, even though correlations with ability attributions were more positive. Following failure, ability and effort attributions were both negatively correlated with self-concept, although correlations with ability attributions were more negative.

In related research, Dweck's (2006; Dweck & Leggett, 1988; Mueller & Dweck, 1988) implicit theory of intelligence posits a continuum of beliefs about the nature of intelligence that varies from believing that intelligence is a fixed trait (fixed mindset or entity belief of intelligence) to believing intelligence is a function of effort, hard work, and persistence (a growth mindset or incremental belief of intelligence). Theories of intelligence are logically related to attributions of the causes of success and, in particular, failure (Diener & Dweck, 1978). Children with a fixed mindset are more likely to attribute outcome to ability, while those with a growth mindset are more likely to attribute outcomes to effort. Having a fixed mindset is particularly worrisome, following academic failure, as it implies that students lack ability and that there is nothing that can be done about it; this should have a negative effect on ASC. In contrast, students with a growth mindset are more likely to attribute failure to a lack of effort, a problem that can be remedied by trying harder, so that failure should have less negative effects on ASC. Thus, a fixed mindset "puts self-esteem and self-development in conflict with each other" (Dweck, 1991, p. 209), in that students are more concerned with protecting or augmenting their self-worth than with task mastery; this can lead to self-protective and effort-reductive strategies such as self-handicapping (Martin, 2010; Martin, Marsh, & Debus, 2001). Paradoxically, noncontingent positive praise in relation to ability following success can have negative effects through reinforcing a fixed mindset (Mueller & Dweck, 1998). Mueller and Dweck reported that following failure, children praised for ability showed less persistence, less enjoyment, more low-ability attributions, and worse task performance than did children praised for effort. Hence, Craven, Marsh, and Debus (1991) combined attributional retraining and effective praise strategies to enhance ASC. More generally, the O'Mara, Marsh, Craven, and Debus (2006) meta-analysis of self-concept intervention studies found that interventions administering noncontingent praise were substantially less effective than those utilizing attributional feedback, goal feedback, and contingent praise. They noted that these results were consistent with findings by Mueller and Dweck (1998) that not all forms of praise and feedback foster a positive selfworth, typically citing person or trait-related praise (noncontingent praise) as being a cause of helplessness, with the potential to undermine self-worth.

ASC × Effort interactions

Following from Nicholls' earlier work, Jagacinski and Nicholls (1990) subsequently argued that effort reduction strategies only make sense if students have low ASCs and expect to fail. They posited that for students with high ASCs, the best way to demonstrate academic competence is through doing well in school, and that this should be facilitated by trying hard. Although this apparently important theoretical prediction was not specifically pursued by Jagacinski and Nicholls, their premise suggests that the effect of prior effort on subsequent ASC should depend on (i.e., interact with) prior levels of ASC. Hence, as argued by Jagacinski and Nicholls, for students with high ASCs who expect to succeed, the best way to ensure success is by trying hard, so that more effort will lead not only to better achievement but also to higher ASCs. For these students, trying hard is not a threat to their ASCs, because ASCs are already high and they expect to succeed. By contrast, for students with low ASCs

who expect to fail, trying hard and still failing will further undermine their already low ASCs. By not trying hard (i.e., so-called effort reduction strategies of self-handicapping), these students can shelter their already fragile ASC by attributing their expected failure to lack of effort rather than lack of ability. Hence, for these students, the effects of effort on ASC should be negative. Combining these ideas, the interaction between prior ASC and prior effort should be positively related to subsequent ASC. In the present investigation, we extend the typical REM of relations between ASC and achievement by adding measures of academic effort and latent interactions between effort and ASC, to test this proposition rigorously. Specifically, we examine the effects of prior effort, prior ASC, and their interaction on subsequent achievement, effort, and ASC, in a fully latent REM.

Achievement: test scores versus school grades

In ASC research there is ongoing concern about the relative merits of assessing achievement on the basis of school grades (i.e., teacher marks typically provided as feedback to students and parents on periodic report cards) and standardized achievement tests. Marsh (2007b; Marsh & Martin, 2011) provided a theoretical rationale as to why school grades, compared to standardized test scores, provide a more salient, local source of feedback to students about their accomplishments, and why they tend to be more correlated with ASCs. However, teachers typically grade on a curve, such that the best and worst students in each class tend to get the highest and lowest grades, respectively, independently of the average ability levels of students within each class. This undermines the comparability of grade scores across classrooms and schools. Furthermore, grades tend to be somewhat idiosyncratic to particular subjects and to individual teachers. As emphasized by Marsh (1987; Marsh, Trautwein, Lüdtke, Köller, & Baumert, 2005), with low-stakes tests for which students have no opportunity to study and no incentive to do so, characteristics such as study habits, effort, and persistence are unlikely to have much effect on test performance. In contrast, with highstakes tests where students are highly motivated to perform well, know the content of the examination, and are able to prepare for it, characteristics such as study, effort, and persistence are likely to have more impact-particularly if such characteristics are part of the marking process (e.g., students are penalized for sloppy work habits or for not completing assignments on time, but rewarded for conscientious effort). Hence, increasingly, ASC researchers (e.g., Marsh, Kuyper, et al., 2014) have argued that test scores and school grades should ideally be juxtaposed as separate constructs within the same study. For similar reasons, academic effort should be more highly correlated with school grades than are standardized test scores, particularly as effort, trying hard, and conscientiousness might

actually be components of grades assigned by teachers (e.g., McMillan, Myran, & Workman, 2002).

Developmental Equilibrium

Equilibrium is reached when a system achieves a state of balance between the potentially counterbalancing effects of opposing forces. The application of equilibrium, and related terms, has a long history in psychological theorizing more generally, but particularly in developmental psychology. Thus, for example, Piaget (e.g., Piaget, 1952) argued that the psychological system aims to achieve a steady state of equilibrium that allows children to accommodate new experiences using existing schemas, whereas disequilibrium forces children to change their cognitive structures to regain equilibrium. Here we evaluate support for developmental equilibrium—whether the self-system is in a state of balance in relation to support for a priori predictions during this potentially volatile period. We address developmental equilibrium through tests of the consistency of relations among critical variables over early-to-middle adolescence that have important theoretical, developmental, and substantive implications for how relations among variables and processes vary as a function of age or year in school (Eccles, 2009; Marsh, 2007b; Marsh & O'Mara, 2008; Marsh et al., 2008; Murayama et al., 2013)—the relative size paths in the REM.

Here we use the term developmental equilibrium in a more statistical sense, based on formal models of the invariance of effects across multiple waves. Thus, for example, tests of the REM model of relations between achievement, ASC, and other constructs typically are based on two measurement waves to test the temporal ordering, but at least three waves-and preferably more—are required to test developmental equilibrium assumptions that the effects of one variable on another across any two waves are consistent over multiple waves. Statistical models of developmental equilibrium (invariance of effects over multiple waves) test whether the pattern of reciprocal effects from one wave to the next is consistent across multiple waves-that the state of development is in balance over the period under consideration. Thus, for example, Marshall, Parker, Ciarrochi, and Heaven (2014) showed that a system of reciprocal effects between self-concept and social support had attained equilibrium by junior high school. Furthermore, support for such tests of developmental equilibrium also facilitates interpretation of the results, provides a more parsimonious model, and results in statistically stronger tests of a priori predictions (also see Little, Preacher, Selig, & Card, 2007, for more general discussion of stationarity assumptions in cross-lag panel studies).

The Present Investigation

The present investigation attempts to disentangle the temporal ordering in the development of ASC, effort, school grade, and test scores collected over four years from early secondary school students (N = 3,144), and to test new theoretical predictions about how to break the double-edged sword of effort in relation to ASC. The student sample was drawn from the three major school tracks in the German secondary school system: lowability, medium-ability, and high-ability school tracks (Hauptschule, Realschule, and Gymnasium). The K-12 education system of education varies across the German states; however, one common principle is that there is between-schools tracking based on students' achievement after primary school. In Bavaria, primary school ends at Grade 4. Subsequently, students attend secondary schools of one of the three tracks: the low-achievement "Hauptschule" track, the medium-achievement "Realschule" track, and the high-achievement "Gymnasium" track. The decision about placement in one of the tracks is based on students' achievement in the final grade of elementary school. The low-, medium-, and highachievement track students are obliged to attend school until Grades 9, 10, and 12, respectively. Thus, the low- and medium-track students are expected to enter vocational training, and the high-track students are expected to enter university after graduating from secondary school. There are no common achievement tests used in German schools; consequently, it is not possible to compare GPAs across tracks.

Methodologically, the present study uses fully latent REMs based on psychometrically strong measures, within-group tests of invariance over time, betweengroups tests of invariance across the three school-type tracks, developmental equilibrium tests of the invariance of effects across four waves of data (Figure 1), and latent ASC × Effort interactions at each wave of the study.




Figure 1. Alternative structural equation models evaluating reciprocal effects among math selfconcept (MSelf), math effort (MEffort), school grades in mathematics (MGrade), and standardized test scores in mathematics (MTest). The latent interactions between math selfconcept and math effort (represented by the gray circle in panel D) at each wave are added to the model (black paths represent interaction effects). See parameter estimates in Table 2. See the online article for the color version of this figure.

Research Hypotheses

Hypothesis 1 (Correlations): Consistently with previous research, we predict ASC, effort, test scores, and school grades to be positively correlated with each other within each of the four waves of data.

Hypothesis 2 (Path coefficients): REMs are used to test the causal ordering of ASC, effort, and achievement in our REM (see Figure 1). Initially, separate SEMs are conducted for school grades and test scores, and then both indicators of achievement are considered in the same model.

• ASC and achievement. Consistently with a growing body of research, we predict that ASC and achievement are reciprocally related, and that at least the pattern of results will be consistent for models with only test scores, only school grades, and both school grades and test scores (e.g., Marsh & Craven, 2006). However, the unique effects of prior ASC on both indicators of achievement, and particularly the effects of both indicators of achievement ASC, are expected to be somewhat smaller when both indicators of achievement are considered in the same model.

- *Effort and achievement.* We predict that prior effort has a positive effect on subsequent achievement, particularly with school grades, which are likely to be more influenced by effort and by trying hard than are standardized test scores. Logically, prior achievement might be expected to have a positive effect on subsequent effort (i.e., the effort-achievement relation is reciprocal), but we note that there is apparently little research into this issue. Hence, we leave this as a research question.
- *Effort and ASC.* The theoretical basis for paths relating effort and ASC is less clear-cut, but we offer some tentative suggestions based primarily on theoretical perspectives reviewed earlier, noting that empirical results are not always consistent with each other or with theoretical predictions. The logic of the double-edged sword suggests that prior effort will have a negative effect on ASC, after controlling for prior ASC and achievement—that having to try harder to achieve is perceived by students to be indicative of lack of ability and will lead to a diminished ASC. However, expectancy-value theory (EVT; e.g., Eccles, 2009; Guo, Marsh, Morin, Parker, & Kaur, 2015; Pekrun, 1993, 2006) provides a clear theoretical prediction that ASC, as an indicator of expectancy, should have a positive effect on subsequent effort (but also see empirical results by Pinxten et al., 2014, which are inconsistent with this prediction). Bringing together these two disparate lines of theory suggests a paradoxical pattern of asymmetrical reciprocal effects involving effort (negative effort → ASC, but positive ASC → effort): this is apparently a new contribution.
- ASC × Effort interactions. Also, to be consistent with the logic of the double-edged sword, and with suggestions by Jagacinski and Nicholls (1990), the effect of prior effort on subsequent ASC and achievement should be more positive (or less negative) for students with higher prior ASCs. High-ASC students are likely to achieve well—which implies that they can maintain or enhance their ASC by further boosting their achievement through the investment of effort. For these students, trying hard would be perceived to be less indicative of a lack of ability, because such an interpretation would contradict their ASC by not investing effort, which would make it possible to attribute failure to lack of effort rather than to lack of ability. However, this comes at the potential cost of reduced achievement. For low-ASC students, trying hard may be considered a strong indicator of lack of ability, because this interpretation is congruent with their already low ASCs. Thus, negative effects of effort on ASC should be especially strong in these students. Overall, these assumptions imply that the proposed negative effect of effort on subsequent ASC,

and the positive effect of effort on subsequent achievement, should be qualified by the positive effects of the ASC \times Effort interaction on these outcome variables. In terms of our REM model (see <u>Figure 1</u>), we posit a latent interaction between the latent ASC and effort factors and predict that this interaction has a positive effect on subsequent ASC and achievement—particularly school grades, for which effort is likely to be more influential than for test scores.

Developmental equilibrium. Although only two measurement waves are required to test the temporal ordering of variables in REMs, typically it is recommended that three or more waves be considered (Marsh, Byrne, & Yeung, 1999; Marsh & Craven, 2006). Indeed, at least three waves—and preferably more—are required to test developmental equilibrium assumptions that the effects of one variable on another are consistent over time—a pattern of results with potentially important developmental implications, and which also facilitates the summary of results. In support of developmental equilibrium, on the basis of tests of path invariance in the REM (see Figure 1) across the four waves, we predict paths in support of *H*_{2a}−*H*_{2d} to be similar from one wave to the next (Wave*i* → Wave*i*₊₁ for *i* = 1 to 3, *i*+1 = 2 to 4) in terms of the pattern of statistical significance and the size of the path coefficients associated with the ASC, effort, and achievement factors. We test this by treating multiple waves as a within-group variable, evaluating the invariance of parameter estimates within each wave, and the invariance of paths leading from one wave to the next.

Hypothesis 3 (Robustness of Path Coefficients):

- Over multiple school types. A salient feature of the German school system is that at an early age students are tracked into different school types, based largely on prior student achievement and school performance. Although this is not a major focus of the present investigation, we posit that at least the pattern of results in support of H_{2a} - H_{2d} is similar across school types. We test this by treating school type as a multiple (between-groups) grouping variable and evaluating the invariance of parameter estimates across groups.
- Over gender. Girls typically have lower math self-concepts (MSCs) than boys (Else-Quest, Hyde, & Linn, 2010; Marsh, 1989) and these gender differences have been shown to generalize broadly over different countries in large cross-national studies such as Programme for International Student Assessment (PISA; Marsh, Hau, Artelt, Baumert, & Peschar, 2006; OECD, 2015) and Trends in International Mathematics and Science Study (Goldman & Penner, 2014). Hence, it is reasonable to ask whether relations between math self-concept (MSC), math achievement (MACH), and effort vary as a function of gender.

Although this is not a major focus of the present investigation, we posit that at least the pattern of results in support of H_{2a} – H_{2d} is similar across gender. We test this by treating gender as a multiple (between-groups) grouping variable and evaluating the invariance of parameter estimates across gender groups.

Method

Sample

The data come from the German Project for the Analysis of Learning and Achievement in Mathematics (PALMA) database, a large longitudinal study investigating the development of math achievement and its determinants during the secondary school years in the German federal state of Bavaria (Frenzel, Goetz, Pekrun, & Watt, 2010; Frenzel, Pekrun, Dicke, & Goetz, 2012; Marsh et al., in press; Murayama et al., 2013; Murayama, Pekrun, Suzuki, Marsh, & Lichtenfeld, in press; Pekrun et al., 2007; Pekrun, Lichtenfeld, Marsh, Murayama, & Goetz, in press). The data are from four measurement waves, spanning the first four years of secondary school (grades 5 to 8). Students (N = 3,144; 50% girls; mean age = 11.75 at Wave 1, SD = 0.68) are allocated to school tracks on the basis of their academic performance during the elementary school: either to the high-ability (academic; N = 1,045), middle-ability (intermediate; N = 982), or low-ability (vocational: N = 1,117) tracks.

Measures

MSC and effort

At each measurement wave the same two sets of items were used to assess MSC (6 items, e.g., It is easy for me to learn in math) and effort (4 items, e.g., In math, I try hard to understand everything) using a 5-point-Likert scale: *not true*, *hardly true*, *a bit true*, *largely true*, or *absolutely true* (see supplemental materials for the wording of all the items; for evidence of validity, see Pekrun et al., 2007, as well as the results in this study). The scales were demonstrated to be highly reliable measures at each of the four measurement waves: MSC (Wave 1: $\alpha = .876$; Wave 2: $\alpha = .895$; Wave 3: $\alpha = .893$; Wave 4: $\alpha = .910$); math effort (Wave 1: $\alpha = .780$; Wave 2: $\alpha = .809$; Wave 3: $\alpha = .801$; Wave 4: $\alpha = .805$).

Math achievement

Students' math achievement was measured both in terms of school grades and on standardized achievement test scores. Math school grades were obtained from school documents based on students' report cards (school reports), received by students at the end of each school year. For ease of interpretation, we recoded the grades so that higher values represented higher achievement. The students also completed the PALMA Mathematical Achievement Test (vom Hofe, Kleine, Blum, & Pekrun, 2005; vom Hofe, Pekrun, Kleine, & Goetz, 2002; also see Pekrun et al., 2007) at each wave. Using both multiple-choice and open-ended items, this test measures students' modeling and algorithmic competencies in arithmetic, algebra, and geometry. The test was constructed using multimatrix sampling, with a balanced, incomplete block design (for details, see vom Hofe et al., 2002). Specifically, for each measurement point, students completed one of two parallel versions of the same test. The number of items increased with each wave, varying from 60 to 90 items across the four waves. Anchor items were included, to allow the linkage of the two different test forms, as well as the different measurement points. The achievement scores were scaled using one-parameter logistic item response theory (Rasch scaling; Wu, Adams, Wilson, & Haldane, 2007). Additional analyses confirmed the unidimensionality and longitudinal invariance of the test scales (see Murayama et al., 2013).

Statistical Analyses

All analyses in the present investigation were done with Mplus (Muthén & Muthén, 2008–2014, version 7.3), in which self-concept and effort were represented by latent factors estimated from multiple items. The instruments were administered once a year over four consecutive years (see Figure 1). As is typical in large longitudinal field studies, a substantial portion of the sample had missing data for at least one of the four occasions, due primarily to absence, to changing schools, or to problems in matching student responses across different waves. The breakdown of the number of waves of data completed by each student was: 1 (17.0%), 2 (27.1%), 3 (10.8%), and 4 (45.2%). All models were fitted using the robust maximum likelihood estimator available in Mplus, in conjunction with the Mplus full-information-likelihood method (FIML) procedures to handle missing data. The FIML method has been shown to result in unbiased estimates for missing values, even in the case of a high level of missing values (Enders, 2010), and has been further demonstrated to be an adequate method for dealing with missing data in longitudinal study designs (Jeličić, Phelps, & Lerner, 2009).

Invariance over multiple groups and multiple waves

Tests of measurement invariance evaluate the extent to which measurement properties generalize over multiple groups, situations, or occasions. Of particular substantive importance for longitudinal data in developmental and educational psychology is the evaluation of differences over time. Unless the underlying factors are measuring the same construct in the same way, and the measurements themselves are operating in the same manner across time, the comparison of parameter estimates is potentially invalid. One distinctive feature of longitudinal analysis is that it should normally include correlated uniquenesses between responses to the same item on different occasions (see Jöreskog, 1979; Marsh 2007a; Marsh & Hau, 1996). Without the inclusion of correlated uniquenesses, estimates of test-retest correlations and stability paths over time are likely to be positively biased, whereas the contributions of other constructs will be negatively biased in a way that is particularly critical in the interpretation of REMs. Importantly, there is no easy way to control for these biases in models based on manifest measures (i.e., responses to scale scores or single-item responses), rather than on fully latent REMs based on responses to individual items, such as those considered here. School-type track (high, medium, low) was treated as a multiple grouping variable, in order to test the generalizability of findings. Extending models of multigroup invariance, we tested models of the invariance of parameter estimates across groups (Millsap, 2011; Vandenberg & Lance, 2000) and over time (Widaman, Ferrer, & Conger, 2010).

In order to identify models, the traditional approach of fixing the first factor loading to 1.0 was used. However, in order to provide parameter estimates standardized to a common metric over the multiple waves, a preliminary confirmatory factor analysis (CFA) was done in which factor loadings were invariant over the multiple waves. The metric was identified by fixing to 1.0 the factor variances of constructs measured in Wave 1, instead of fixing the first factor loading to 1.0. In subsequent SEMs these standardized factor loadings were used to define the latent factors, fixing the first factor loading for each factor to the value obtained in CFAs in which the factor variances were fixed to be 1.0. In this way, all parameters were estimated in relation to a common metric across all four waves, and were standardized in relation to responses at Wave 1 (see Marsh, Morin, Parker, & Kaur, 2014; Nagengast & Marsh, 2013; also see the supplemental materials for Mplus syntax).

Invariance of path coefficients

Following preliminary tests of the invariance of factor loadings over time, our main interest is in the path coefficients relating the four constructs in each wave to the nonmatching constructs (i.e., the cross-paths in Figure 1) in the subsequent wave (see the Research Hypotheses section), hereafter referred to as lag-1 cross-paths. However, also included in each path model were paths leading from the same variable collected in earlier data waves (i.e., test-retest stability paths for matching variables—the horizontal paths in Figure 1). Thus, for example, ASC in Wave 4 was predicted by school grades, test scores, and effort from Wave 3 (lag-1 cross-paths), but also by ASC factors from Waves 1–3 (matching variables from lags 1–3, test-retest, or stability paths). In this respect the REM is conservative, in that it shows the effects of nonmatching variables (i.e., the effects of ASC on

school grades, controlling for prior ASC, school grades, test scores, and effort), particularly in relation to studies that included only two or even three waves of data. However, although we focus on models with lag-2 and lag-3 stability paths, the results based on models with only lag-1 stability paths (summarized in the supplemental materials) indicate that the goodness of fit for these models is only marginally poorer, and that the critical cross-path estimates used to test REM hypotheses are substantially similar. The major difference in these models is that those with only lag-1 stability paths result in substantially larger testretest stability paths than do models with lag-2 and lag-3 stability paths (which control for prior measures of the same constructs). Hence, the results suggest that this potentially important methodological issue is not particularly important in this particular study.

It is useful to evaluate the invariance of relations among the individual difference variables in SEMs of longitudinal data. Test-retest stability refers to the size of the test-retest (or autoregressive) paths for the same variable for two or more waves (e.g., $ASCi \rightarrow ASCi+1$ where i = Waves 1-3). For the present purposes, these test-retest paths are said to be invariant when lag-1 paths are equal over multiple waves (e.g., ASC Wave $i \rightarrow ASC$ Wavei+1 = ASCWave $i+1 \rightarrow ASC$ Wavei+2, assuming equal length intervals; Kenny, 1979). Particularly relevant for REMs, developmental equilibrium refers to the invariance over waves of crosspaths from one variable in one wave to another variable in the next wave (e.g., ASC Wave $i \rightarrow Effort$ Wavei+1 = ASC Wave $i+1 \rightarrow Efforti+2$). Importantly, tests of developmental equilibrium require at least three and preferably more than three waves of data.

Latent interactions

REMs typically consider only first-order effects (sometimes referred to as "main" effects), but a central focus of the present investigation is on ASC × Effort interaction. Methodologically, it is difficult to detect interaction effects in nonexperimental designs (Marsh, Wen, & Hau, 2004; Marsh, Wen, Hau, & Nagengast, 2013; Nagengast et al., 2011; Trautwein et al., 2012; also see Appendix A in the supplemental materials for more details). For the present purposes three interaction effects—one each for Waves 1–3—were constructed, based on latent ASC and effort factors and using the latent moderated structural equations (LMS) approach (Klein & Moosbrugger, 2000; Marsh et al., 2004) incorporated into Mplus. The LMS approach takes into account the nonnormal distribution of product terms, and does not need the specification of a complex sequence of constraints. However, traditional fit indices are not provided.

Goodness of fit

Given the known sensitivity of the chi-square test to sample size, to minor deviations from multivariate normality, and to minor misspecifications, applied SEM research generally focuses on indices that are sample-size independent (Hu & Bentler, 1999; Marsh, Balla, & Hau, 1996; Marsh, Hau, & Grayson, 2005; Marsh Hau, & Wen, 2004), such as the rootmean-square error of approximation (RMSEA), the Tucker-Lewis index (TLI), and the comparative fit index (CFI). Guidelines for fit are: TLI and CFI values greater than .90 and .95 are typically interpreted to reflect acceptable and excellent fits to the data, respectively. RMSEA values smaller than .08 or .06 for the RMSEA support acceptable and good model fits, respectively. The chi-square difference test can be used for the comparison of two nested models, but it suffers from even more problems than does the chi-square test for single models (Marsh et al., 2005). Thus, Cheung and Rensvold (2002) and Chen (2007) suggested that if the decrease in fit for the more parsimonious model is less than .01 for incremental fit indices like the CFI, or if the changes are less than .015 for RMSEA, then there is reasonable support for the more parsimonious model. However, we emphasize that these fit indices and cutoff values should be treated as only rough guidelines to be interpreted cautiously in combination with other features of the data.

Results

The results of the present investigation are presented in two parts. The preliminary focus is on CFAs of the factor structure underlying responses to the 48 items (6 ASC, 4 effort, 2 achievement indicators for each of four waves of data). In the second part, the main focus is on the REMs of relations among ASC, effort, and achievement factors over the four waves of data.

H1: CFA Factor Structure and Relations Among ASC, Effort, and Achievement

In a series of CFA models we tested the invariance of the factor structure over the multiple groups representing the three school types (high-, medium- and low-track schools). Consistently with traditional approaches to multiple group invariance (e.g., Marsh, Muthén et al., 2009; Meredith, 1993), we compare configural (no invariance), metric (invariance of factor loadings), and scalar (invariance of intercepts) models. In longitudinal analyses in which the same items are administered across multiple waves, it is critical to incorporate a priori correlated uniquenesses relating responses to the same items across multiple waves (Jöreskog, 1979; Marsh & Hau, 1996); failure to include them is likely to result in a poor fitting model and biased parameter estimates. In order to test this feature for these data we began by comparing models with and without correlated uniqueness (Models 1A-1C and 2A-

2C in Table 1). Consistently with expectations, the a priori Model 2 with correlated uniquenesses provided a better fit. In relation to traditional indices of fit, the configural, metric, and scalar tests based on Models 2A-2C, respectively, all provided excellent fits to the data (e.g., all CFIs and TLIs > .97), and the imposition of demanding tests of factorial invariance over multiple groups (representing different school types) resulted in decrements in fit smaller than those needed to support the assumption of invariance. In Models 3A-3C we added the additional constraint that factor loadings be invariant over time. Here, there was almost no change in the fit, compared with those based on Model 2 (e.g., CFI = .977 vs. .978 for configural invariance based on Models 2A and 3A). Thus, there was support for the invariance of factor loadings over multiple waves as well as for scalar invariance over the multiple (school-track) groups.

Table 1

Goodness of Fit for Alternative Models of Academic Self-Concept, Effort, Test Scores, and School Grades Over Four Waves of Data and Three School-Track Types

Model	Model Chi d				RMSEA	Model description						
Confirmatory factor analysi	s models	of factoria	al invar	iance over	groups and	waves"						
Model 1A configural	4879	2904	.960	.953	.024	No correlated uniqueness; no invariance						
Model 1B metric	4947	2968	.960	.954	.024	M1A + factor loading invariance over groups						
Model 1C scalar	5120	3032	.957	.953	.025	M1B + intercept invariance over groups						
Model 2A configural	3801	2724	.978	.973	.019	M1A + correlated uniqueness; no invariance						
Model 2B metric	3868	2788	.978	.973	.018	M2A + factor loading invariance groups						
Model 2C scalar	4015	2852	.976	.972	.019	M2B + intercept invariance over groups						
Model 3A configural	3926	2796	.977	.972	.019	M2A + invariance over time						
Model 3B metric	3944	2812	.977	.972	.019	M3A + factor loading invariance over groups						
Model 3C scalar	4092	2876	.975	.971	.019	M3B + intercept invariance over groups						
Model 4 scalar	4631	3128	.969	.967	.021	M3C + all factor variances constrained to be 1.0 and factor correlations						
						invariant over groups						
Structural equation models:	Tests of	invariance	of pat	h coefficie	ints over mu	Itiple school-type groups and waves						
Model 5a ⁶	4230	2984	.974	.971	.019	Path coeff, no invar, over multiple groups/waves						
Model 5b	4492	3104	.971	.969	.020	Path coeff, invar, over multiple groups						
Model 5c	4521	3092	.971	.968	.020	Path coeff, invar, over multiple waves						
Model 5db	4631	3140	.969	.967	.020	Path coeff, invar, over multiple groups/waves						
Structural equation models:	Tests of	invariance	of pat	h coefficie	ints over mu	Itiple gender groups and waves						
Model 6a	3060	1976	.977	.974	.018	Path coeff. no invar. over multiple groups/waves						
Model 6b	3188	2037	.976	.974	.018	Path coeff, invar, over multiple groups						
Model 6c	3377	2048	.972	.970	.019	Path coeff, invar, over multiple waves						
Model 6d	3453	2072	.971	.969	.020	Path coeff. invar. over multiple groups/waves						
Structural equation modelse	(grades of	only, test s	scores o	only)								
Model 7A	3944	2639	.970	.967	.021	Model 6d for grades only (excluding test scores)						
Model 7B	3759	2639	.974	.972	.020	Model 6d for test scores only (excluding grades)						

Note. Chi = chi-square; df = degrees of freedom; CFI = comparative fit index; TLI = Tucker-Lewis index; RMSEA = root mean square error of approximation. FL = factor loadings. Mplus syntax for the selected models is presented in the supplemental materials.

^a A priori path coefficients include all test-retest stability paths relating measures of the same construct from different waves (i.e., lag-1 to lag-3 paths for Wave 4 factors) but only lag-1 cross-paths relating different constructs. ^b Syntax for these models presented in supplemental materials (Section 4). ^c Path coefficients, as well as factor loadings, are constrained to be equal across the four waves of data; factor loadings, path coefficients, and intercepts are constrained to be invariant across the three school-type groups.

Goodness of Fit for Alternative Models of Academic Self-Concept, **Effort**, Test Scores, and School Grades Over Four Waves of Data and Three School-Track Types

Of particular interest in the present investigation, consistently with *H*1, ASC, effort, test scores, and school grades were all positively correlated within each of the four waves of data. Indeed, all correlations in Table 2 are positive. Within each of the four waves, correlations between ASC and achievement were substantial for both test scores (.439 to .513) and for school grades (.504 to .638). The corresponding correlations with effort, although smaller in size, were also highly significant from a statistical perspective, both for

test scores (.130 to .230) and for school grades (.108 to .238). The correlations also

demonstrate that within each wave, ASC and effort are positively correlated (.292 to .378).

Variables	Math self-concept				Math effort				Math test scores				Math school grades			
	W1	W2	W3	W 4	W1	W2	W3	W4	WI	W2	W3	W4	W1	W2	W3	W
	Factor loadings															
tems																
SC1	.971	.971	.971	.971												
SC2	.802	.802	.802	.802												
SC3	.825	.825	.825	.825												
SC4	.868	.868	.868	.868												
SC5	.856	.856	.856	.856												
SC6	.686	.686	.686	.686												
EFFI	.846				.846	.846	.846									
EFF2	.841				.841	.841	.841									
EFF3	.775				.775	.775	.775									
EFF4	.653				.653	.653	.653									
Test									1	1	1	1				
Grades													1	1	1	1
								Factor con	relations							
actors																
Math Self-concept (MSC)																
WISC																
W2SC	.683															
W3SC	.554	.672														
W4SC	.557	.641	.750													
Effort (EFF)	1000		1100													
WIEFF	.378	.206	.138	.144												
W2EFF	.169	.292	.171	.134	.476											
W3EFF	.136	.206	.326	.223	.317	.516										
W4EFF	.125	.180	.232	.351	.286	,449	.560									
Test scores (Tst)	11.00		100.0100	1004	1200		1000									
WITst	.451	.427	.381	.383.130	.062	.074	.056									
W2Tst	.401	.439	.414	.409.099	.139	.126	.136	.664								
W3Tst	.363	.418	.444	.454.074	.103	.182	.133	.604	.676							
W4Tst	.377	.444	.458	.513.090	.149	.173	.230	.591	.691	.737						
School grades (Grd)			1150		.149				.071							
W1Grd	_504	.477	.402	.413	.123	.076	.118	.148.546	.514	.522	.518					
W2Grd	.423	.576	.426	.415	.076	.108	.131	.148.497	.509	.519	.517	.684				
W3Grd	.304	.392	.561	.503	.062	.108	.168	.189.422	.490	.525	.538	.548	.598			

Table 2 Factor Structure Across Four Waves of Data (W1–W4)

Note. In this common metric model (M4, Table 1) factor loadings are invariant over multiple waves and the three school-type groups; factor covariances are invariant over the three school types, and factor variances are constrained to have a mean of 1.0 across the three school types (see supplemental materials for Mplus syntax). Across the four waves, Math self-concept was measured with the same six items (MSC1—MSC6) and math effort was measured with the same four items (MEffI—MEff4), whilst math test scores and school grades (marks) were based on a single score for each wave. Factor Structure Across Four Waves of Data (W1–W4)

REMs of Causal Ordering of ASC, Effort, and Achievement

We begin this section with a preliminary evaluation of *H*3, the robustness of path coefficients over school-track type (between-groups tests of invariance), and multiple waves (within-group test of developmental equilibrium). In each of a series of four models (Models 5A–5D, <u>Table 1</u>), we begin with the factor structure in Model 3C (i.e., between-groups scalar invariance of factor loadings and intercepts over the three school-type groups, and factor loading invariance over multiple waves). In these REMs, however, path coefficients were posited to represent relations among the four constructs (ASC, effort, test scores, and school grades) over time (see <u>Figure 1</u>). The four models differed in terms of the invariance constraints, varying from the least constrained model, with no invariance of path coefficients (Model 5A) to the most constrained model, with path coefficients constrained to be invariant over the multiple groups and across the multiple waves (Model 5D). Inspection of the

corresponding fit indices indicates that even the fit of the most constrained Model 5D is very good (CFI = .969, TLI = .967, RMSEA = .020), and differs little from that of the least-constrained Model 5A (Δ CFI = .005, Δ TLI = .004, Δ RMSEA = .001). These results provide support for the robustness of the effects posited in *H*3a, indicating that the pattern of results is similar in the three school-type ability tracks, and supporting developmental equilibrium (*H*3c).

In a parallel set of analyses (Models 6A–6D, Table 1), we also evaluated the invariance of the results over gender (*H*3b). The results again indicate that the fit of even the most constrained Model 6D (paths invariant over gender and multiple waves) is very good (CFI = .971, TLI = .969, RMSEA = .020), and differs little from that of the least-constrained Model 6A (Δ CFI = .006, Δ TLI = .005, Δ RMSEA = .002). These results support the robustness of the effects in relation to gender, as posited in *H*3b.

ASC and achievement (H2a, Table 3)

Consistently with predictions and with a substantial body of research, across the three school-type ability tracks and the four waves, there is a discernible and clear pattern of reciprocal positive effects relating the ASC both to school grades and to test scores, as well as paths relating both of these measures of achievement to ASC (Model 6D). In Models 7A and 7B, REMs were tested separately for school grades (Model 7A) and for test scores (Model 7B). Although the effects are somewhat stronger when each of the achievement indicators is considered separately, the pattern of results is consistent across Models 7A (grades only), 7B (test scores only), and Model 6D (grades and test scores)—with and without ASC

× **Effort**interaction (which is discussed below). Because there is support for the invariance of the paths over waves (the four years, within-group invariance) and multiple (school-track) groups, support for the conclusions is robust.

Effort and achievement (H2b, Table 3)

Here the pattern of results is more complicated. Consistently with a priori predictions, prior school grades had a positive effect on subsequent effort (Models 6D and 7A) after controlling for prior effort, ASC, and achievement. However, the corresponding paths from prior test scores to effort were nonsignificant (Models 6D and 7B). Furthermore, prior effort had no significant effect on subsequent achievement—either test scores or school grades.

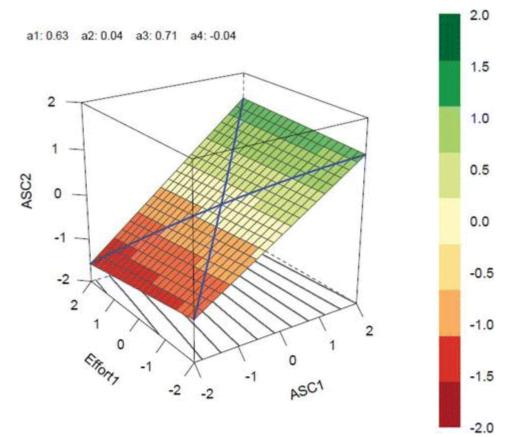
Effort and ASC (H2c, Table 3)

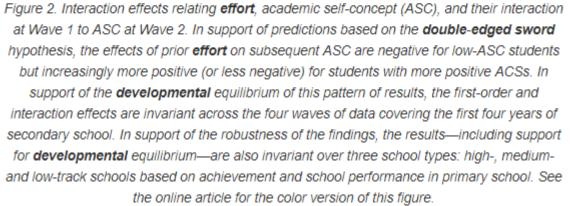
Consistently with the logic of the double-edged sword, prior effort had a small but statistically significant negative effect on subsequent ASC, after controlling for the effects of

prior ASC and achievement. This result is consistent over the six models (see Table 3) in which each achievement indicator is considered separately (Models 7A and 7B) or in combination (Model 6D). In contrast, the ASC \rightarrow effort path is nonsignificant for five of the six models, but is significantly positive in Model 7B (test scores only, with no interaction).

ASC × Effort interactions (H2d)

Consistently with a priori predictions, the ASC × Effort interaction had statistically significantly positive effects on ASC. This interaction was consistent across models with grades only, test scores only, and both grades and test scores (see Table 3). As illustrated in Figure 2, and in support of predictions based on the double-edged sword hypothesis, the effects of prior effort on subsequent ASC were negative for low-ASC students but increasingly more positive (or less negative) for students with more positive ACSs. In support of the developmental equilibrium of this pattern of results, the first-order and interaction effects are invariant across the four waves of data, covering the first four years of secondary schooling in Germany. In support of the robustness of the findings, the results—including support for developmental equilibrium—are also invariant over the three school types (high-, medium- and low-track schools). In summary, although effort is a double-edged sword for low-ASC students, this is not the case for high-ASC students. Hence, ASC appears to be a critical feature in breaking the double-edged sword and undermining its counterproductive effects.





Similarly, and also consistently with a priori hypotheses, the ASC \times Effort interaction had significantly positive effects on subsequent school grades. Thus, while the first-order effect of effort on school grades was positive but nonsignificant, the effect of effort was more positive for students who also had positive ASCs. However, although this is not entirely surprising, neither effort nor ASC \times Effort interaction had statistically significant effects on subsequent test scores. As noted earlier, such effects were expected to be more substantial for school grades, which reflect student effort to a greater extent than do standardized test scores on low-stakes tests, which have no further implications.

Discussion

In the present investigation, we developed new theoretical perspectives, in combination with current statistical approaches, to revisit the implications of the doubleedged sword of effort and trying hard, in academic settings. More specifically, we evaluated the reciprocal effects relating ASC, effort and achievement over the first four years of secondary schooling for a large representative sample of German students. Based on the integration of different theoretical and methodological perspectives, we derived a diverse set of a priori predictions, some extending well-established findings but others offering apparently new theoretical perspectives.

Developmental Equilibrium

In the present investigation, support for developmental equilibrium indicates that the pattern of results was similar across all four waves of data considered here. This support has important substantive implications, demonstrating that the results are consistent and stable over a potentially extended developmental period: here, the first four years of secondary school. Methodologically, support for developmental equilibrium facilitates interpretation and presentation of the results, provides a more parsimonious model, and results in statistically stronger tests of a priori predictions. However, because tests of developmental equilibrium require as least three or more waves of data, and most REM studies of ASC consider only two waves, apparently no previous research has considered ASC, effort, school grades, and standardized achievement test scores in latent REMs based on as many waves of data as are considered here—potentially important design features for future research.

Correlational Versus REM Results

Our findings provide two different perspectives on the relations of effort with ASC and achievement. With respect to correlations within each wave of the study, effort was positively correlated with ASC and with both indicators of achievement. Although ASC within each wave was more strongly related to test scores, and particularly school grades, than to effort, the positive correlations between effort and ASC were highly significant from a statistical perspective and at least moderate in size (*r*s of .292 to .378 within each of the four waves). These results are apparently consistent with previous research, which suggests that effort/success attributions are positively related to ASC, even if less so than are attributions to ability (Marsh, Cairns, et al., 1984). Further, research shows that students choose ability over effort but would prefer to have both (Covington & Omelich, 1979, 1984), and underlines the value placed on effort by teachers, parents and students themselves.

subsequent ASC, after controlling for prior measures of these variables. Here, consistently with the double-edged sword premise, for low-ASC students the effect of prior effort on subsequent ASC was consistently negative across waves and school tracks. Hence, even though prior school grades did have a positive effect on subsequent effort as well as ASC, and school grades were highly correlated with ASC, prior effort had a negative effect on subsequent ASC. The juxtaposition of these two sets of results highlights why it is important to evaluate relations among variables with longitudinal REMs, rather than simply relying on correlations based on a single wave of cross-sectional data.

Symmetrical Pattern of Reciprocal Effects: Achievement and ASC

Consistently with a substantial body of research we found that, after controlling for prior outcomes, ASC and achievement are reciprocally related: higher prior ASC led to higher subsequent achievement and higher prior achievement led to higher subsequent ASC. Although this is clearly consistent with previous research, our results were more robust than in most previous research. Thus, for example, we extended the typical REM to provide tests of developmental equilibrium that are only possible when there are at least three or more waves of data, and demonstrated that the paths relating achievement and ASC from one wave to the next were invariant over the four waves considered here. In further support of the generalizability of the results, the paths in support of the REM for achievement and ASC were consistent over school-type tracks, which are such a distinctive feature of the German system, as well as gender.

The pattern of reciprocal effects was also consistent over two quite different indicators of achievement—standardized test scores and school grades—whether considered separately, or together within the same model. Test scores provide a common metric upon which to base conclusions, whereas school grades are likely to be idiosyncratic to particular settings, and to be heavily influenced by grading on a curve, particularly in settings like the German system, which incorporates tracking according to achievement at the school or class level. However, school grades provide a more salient, local source of feedback to students about their accomplishments, and are likely to be more influenced by individual student characteristics such as effort and ASC than are the low-stakes standardized tests such as those used here (i.e., tests that are not part of the routine assessment procedures used in schools, that have no implications for students, and in which students do not even receive feedback on their performance). Consistently with other research (e.g., Möller, Pohlmann, Köller, & Marsh, 2009, Möller, Retelsdorf, Köller, & Marsh, 2011), support for the reciprocal effects of achievement and ASC was found both with school grades and with test scores considered separately, as well as in combination. Importantly, the reciprocal effects involving school grades can only partly be explained in terms of test scores, and vice versa, thus demonstrating the importance of considering both as separate constructs.

Asymmetrical Pattern of Reciprocal Effects: Achievement, Effort, and ASC

As shown by a large body of research, as well as in the present investigation, support for reciprocal effects involving ASC typically results in a symmetrical pattern of results. Thus, prior ASC has a positive effect on subsequent achievement, and prior achievement has a positive effect on subsequent ASC. However, juxtaposing (a) classic work on the doubleedged sword in relation to effort, (b) subsequent work in expectancy-value theory and selfconcept research, and (c) current approaches to testing REMs, we found support for an apparently new theoretical prediction: that there would be an asymmetrical pattern of effects such that prior school grades had positive effects on subsequent effort, but prior effort had nonsignificant or negative effects on subsequent grades and ASC. Consistently with the double-edged sword premise, we predicted, and found, that effort has a negative effect on ASC: having to work hard to achieve implies lesser ability, and undermines ASC. In contrast, consistently with expectancy-value theory and self-concept research, we also predicted and found some support for the prediction that prior ASC had a positive effect on subsequent effort. Bringing together these two theoretical perspectives in combination with the REMs is apparently a new theoretical contribution to EVT and ASC research that has practical implications for better understanding the double-edged sword. Nevertheless, we note that the positive effects of ASC on effort were not entirely consistent across different models in the present investigation and were not found by Pinxten et al. (2014); this suggests the need for further research.

ASC × Effort Interactions: Breaking the Double-Edged Sword

Following from the theoretical premise posited by Jagacinski and Nicholls (1990), we reasoned that the paths relating prior effort to subsequent ASC and achievement would depend on prior levels of ASC, such that effort has a more positive effect on subsequent outcomes when prior ASC is high. However, apparently there have been no previous attempts to test these predictions; nor is there even a clear understanding of design and methodology issues as to how to pursue the question. Extending typical REMs in order to test this prediction, we added tests of the latent interaction between effort and ASC for each wave of data. Consistently with a priori predictions, the effects of effort were more positive (or less negative) when ASC was higher. This ASC × Effort interaction was statistically significant for subsequent ASC and for school grades. These results suggest that having a high ASC

breaks the double-edged sword, at least to some extent, in that for students with high ASCs the effects of effort are positive.

The effect of Effort × ASC interaction on subsequent ASC, a critical feature of our study, was similar in models that included test scores, school grades or both. However, whereas the Effort × ASC interaction had a significant effect on subsequent school grades, neither effort nor its interaction with ASC had any significant effect on test scores. Although this is consistent with our earlier discussion of the distinction between these two indicators of achievement, it is possible that these results would have been different if test scores had been based on high-stakes tests (e.g., tests that were critically important to students, that were based on content readily available to students, that students were both able and encouraged to prepare for, and tests on which students received feedback). A relevant extension, beyond the scope of the present investigation, would be to evaluate the generalizability of the findings across different types of standardized tests.

It is also noteworthy that the interaction of ASC and effort not only influence subsequent ASC but also had positive effects on students' grades. This positive effect of the ASC × Effort interaction implies that students achieve more when they have high ASC and invest more effort, suggesting that there is a synergy between these two factors in boosting achievement. Thus, the findings imply that high ASC not only can undo negative effects of effort on subsequent ASC, but adds to the positive effects of effort on subsequent achievement, suggesting that it's best to have both high ASC and high effort. This finding not only has theoretical implications in relation to the double-edged sword, but also has practical implications, in that classroom teachers need to reinforce the synergy between these two constructs.

Strengths, Limitations, and Directions for Further Research

Several features of the present investigation support the robustness of the findings. In particular, support for developmental equilibrium indicates that the pattern of results was similar across all four waves of data, as well as the three school-type achievement tracks considered here. Nevertheless, we also emphasize that while REMs provide stronger tests of temporal ordering than do mere correlations based on cross-sectional data, the results are still correlational. Thus, while it is appropriate to hypothesize the temporal ordering of effects, and to evaluate models of temporal ordering and developmental equilibrium, their support is limited to empirical evidence that is consistent with the hypotheses, without ruling out alternative interpretations of the findings. For this reason, the results are referred to here as path coefficients, temporal ordering effects, predictive effects, or simply effects, rather than "causal" effects. Nevertheless, our findings do have implications for theory, social policy, intervention, and practice that will lead to further investigation, and that are consistent with growing concerns about the appropriateness of randomized control trials as the best way to build knowledge about social policy (Schorr, 2016).

From a developmental perspective, we expanded the theoretical and statistical rationale for tests of developmental equilibrium, with our longitudinal data covering the potentially turbulent early-to-middle adolescent period. More specifically, we found support for developmental equilibrium as the invariance of effects across four waves of data, based on the assumption that the self-system had attained a developmental balance in relation to predictions from each of our theoretical models of relations among effort, ASC, and achievement. In extending tests of developmental equilibrium we offered new developmental perspectives that should apply to developmental research more generally, including the need for longitudinal data based on more than just two or three waves, and stronger tests of developmental equilibrium should be a useful addition to many developmental studies where an historical focus on statistical tests of the null hypothesis had led to prioritizing developmental differences and change, rather than developmental continuity—even when there is strong support for developmental equilibrium, as in the present investigation.

We also note the limitations of reliance on self-report, such that shared method effects might have inflated relations between the key constructs. In particular, effort was only measured by student self-reports, so that it would be interesting to consider alternative measures such as teacher reports, observation measures or student diary studies. However, we also note that, given the focus on students' self-perceptions, self-report measures are probably the most valid measure of how students perceive their effort, even if external observers have different perspectives.

We note as a potential limitation of our study that it was based only on responses by German students, and that the results need to be replicated in other countries, including East Asian countries where there might be differences in perceptions of ability and effort (e.g., Salili & Hau, 1994). We have no reason to assume that our results would not generalize to other countries, and at least some evidence based on cross-national PISA studies supports this assumption (e.g., Marsh, 2016; Nagengast & Marsh, 2013). However, given that our study was based on students in early secondary school years, tests of the generalizability of the results to other student populations, school types, age groups, and countries are clearly warranted.

There are also some key features of the present investigation that will be important for future research to consider. In particular, it is imperative that outcome measures be assessed with psychometrically sound, multi-item instruments, and with latent models based on multiple indicators that control for complex measurement error (i.e., measurement error within each construct, but also the inevitable correlated uniquenesses when the same items are used for multiple waves). In relation to this caveat, we note that while ASC and effort were based on multiple indicators, both measures of achievement (school grades and test scores) were based on single indicators. Of particular relevance, although it is possible to test REMs based on only two waves of data, there are critical advantages to having more waves of data. Here, for example, not only was there support for developmental equilibrium, which requires at least three waves of data, but controlling for test-retest stability on the basis of more than one lag provided a much stronger test of the robustness of the REM cross-paths, which is the critical feature of REM studies. It is also important to note another limitation of the present investigation, which might provide directions for future research. We focused specifically on math constructs. Although we have no reason to believe that our conclusions are specific to the math domain (given that support for the REM of reciprocal relations between ASC and achievement generalizes over different domains; Marsh, 2007b; Valentine et al., 2004), it is important to test the generalizability of the results to other domains as well. Because our research was based on adolescent students, it is also relevant to test the generalizability of the results to younger children. Particularly in the light of classic research by Nicholls (1976, 1978) about the age and developmental level at which children can differentiate between ability and effort as separate predictors of academic outcomes, it is entirely possible that for young children, effort has a positive effect on ASC.

Although this is beyond the scope of the present investigation, there are theoretically sound reasons to explore other potential moderators of the path coefficients relating effort, ASC, and achievement. In particular, Dweck (2006; Dweck & Leggett, 1988; Mueller & Dweck, 1998) reported that children who have a growth mindset (i.e., a belief about the incremental nature of intelligence, as opposed to a fixed entity belief), are more likely to attribute failure outcomes, in particular, to a lack of effort. Hence, it might be expected that students with a growth mindset, effort would be less likely to have negative consequences for ASC, particularly following failure. Similarly, for students who have a mastery orientation, as

opposed to a performance orientation, failure might be expected to have less negative consequences for ASC (Elliot, Murayama, & Pekrun, 2011). Similar predictions might also result from other theoretical models, such as self-determination theory (Ryan & Deci, 2000), which distinguishes between autonomous and controlled motivation, and the two-factor theory of passion (Vallerand, 2015), which distinguishes between harmonious and obsessive passion. Thus, growth mindset, mastery goal orientation, autonomous motivation orientation, or harmonious passion as individual difference variables at the level of the student (or with teachers who promote a growth mindset, mastery goals, autonomous motivation, harmonious passion, or a positive ASC at the level of the classroom), might be expected to moderate or mediate the longitudinal effects of effort, ASC, and achievement on each other. We note however, that performance orientations at the level of the student and the classroom were also posited to moderate the negative effects of school or class-average achievement on ASC (the big-fish-little-pond effect), but rigorous tests of this hypothesis have found no support for it (Cheng, McInerney, & Mok, 2014; Wouters, Colpin, Van Damme, & Verschueren, 2015; see review by Marsh, Martin, Yeung, & Craven, in press). More generally, Hattie (2012, p. 46) emphasized that:

When students invoke learning rather than performance strategies, accept rather than discount feedback, set benchmarks for difficult rather than easy goals, compare their achievement to subject criteria rather than with that of other students, develop high rather than low efficacy to learning, and effect self-regulation and personal control rather than learned helplessness in the academic situation, then they are much more likely to realize achievement gains and invest in learning. These dispositions can be taught; they can be learned.

Hattie's proposals, although not specifically focused on the double-edged sword per se, each suggest a potential moderator of the negative effect of effort on ASC. Thus, the effect of effort on ASC might be less negative (or even positive) when students invoke learning/mastery strategies, embrace constructive feedback, focus on difficult goals, use criterion references and self-improvement to gauge success, have positive self-perceptions of competence, and develop self-regulation and personal control strategies in the face of adversity. However, rigorous research along the line of the Wouters et al. (2015) study is needed, to test these speculations.

The focus of our study was on ASC, but we note that there are myriad constructs designed to measure self-perceptions of competence (e.g., self-efficacy, agency, outcome expectancy, confidence, etc.) that might also be relevant. However, we also note the

possibility of jingle-jangle fallacies (Marsh, Craven, Hinkley, & Debus, 2003), where two scales with similar names might measure different constructs, while two scales with apparently dissimilar labels might measure similar constructs. Thus, we caution researchers who argue for the theoretical distinctiveness of alternative constructs purporting to measure self-perceptions of competence in a particular academic domain to empirically test such claims by including measures of the alternative constructs in their research.

Summary

In summary, we replicated and extended the well-established pattern of reciprocal effects between ASC and achievement. Although support for the REM is well-established in the research literature, our study extended previous research, demonstrating the consistency of the results over multiple waves (developmental equilibrium) and different ability tracks. Thus, across a wide range of ages and different school types, catering to students of different ability levels, teachers need to develop the academic skills of their students, nurture positive ASCs in students, and reinforce the connection between these constructs. Although the importance of positive ASCs is acknowledged at all levels of schooling, teachers are not particularly effective at enhancing self-concept, particularly at the secondary level, where an increasing emphasis on getting good marks on standardized tests might not be supportive of positive ASCs.

Integrating this REM research with the classic double-edged sword of effort in relation to ASC, we extended the traditional ASC-REMs to include effort, and derived new theoretical predictions and methodological approaches to test the pattern of reciprocal effects. Consistently with our juxtaposition of different theoretical perspectives, we predicted and found an asymmetrical pattern of reciprocal effects associated with effort and ASC. Whereas prior ASC had a positive effect on subsequent effort (which is consistent with EVT and ASC research), prior effort had a negative effect on subsequent ASC (consistent with the doubleedged sword premise). However, on the basis of a previously untested theoretical premise, we also predicted and found that for students with initially higher ASCs, the effect of prior effort on subsequent ASC was more positive, thereby providing a key to breaking the double-edged sword. Although the importance of ASC is already wellestablished, what is novel in these findings is that something that teachers already understand to be important in itself, also seems to be a solution to an entirely different problem. However, past research suggests that most classroom teachers might not be very good at promoting and maintaining positive self-concepts in their students (e.g., Craven et al., 1991; Hattie, 2012), given that the systemic focus is more on good test scores as the putative

basis of accountability (for students, teachers, and school systems, more generally). Hence, it is important to demonstrate yet another reason why a more concerted effort should be made to promote self-concept within education settings. Although our primary focus was theoretical and methodological, the results also have practical implications for teachers, parents, and students themselves, in terms of understanding the doubleedged sword of effort and trying hard: One apparent way to break the vicious cycle of effort reduction and self-handicapping strategies is to promote and maintain a positive ASC.

References

Bollen, K. A., & Curran, P. J. (2004). Autoregressive latent trajectory (ALT) models: A synthesis of two traditions. *Sociological Methods & Research*, *32*, 336–383.
10.1177/0049124103260222

Calsyn, R. J., & Kenny, D. A. (1977). Self-concept of ability and perceived evaluation of others: Cause or effect of academic achievement?*Journal of Educational Psychology*, *69*, 136–145. 10.1037/0022-0663.69.2.136

Chen, F. F. (2007). Sensitivity of goodness of fit indices to lack of measurement invariance. *Structural Equation Modeling*, *14*, 464–504. 10.1080/10705510701301834 Chen, S.-K., Yeh, Y.-C., Hwang, F.-M., & Lin, S. S. J. (2013). The relationship between academic self-concept and achievement: A multicohort–multioccasion study. *Learning and Individual Differences*, *23*, 172–178. 10.1016/j.lindif.2012.07.021

Cheng, R. W.-Y., McInerney, D. M., & Mok, M. M. C. (2014). Does big-fish-little-pond effect always exist? Investigation of goal orientations as moderators in the Hong Kong context. *Educational Psychology*, *34*, 561–580. 10.1080/01443410.2014.898740

Cheung, G. W., & Rensvold, R. B. (2002). Evaluating goodness-of-fit indexes for testing measurement invariance. *Structural Equation Modeling*, *9*, 233–255.

10.1207/S15328007SEM0902_5

Covington, M. V. (1984). The motive for self-worth. In R.Ames & C.Ames (Eds.), *Research on motivation in education* (pp. 77–131). Orlando, FL: Academic Press.

Covington, M. V. (1992). *Making the grade: A self-worth perspective on motivation and school reform*. New York, NY: Cambridge University Press. 10.1017/CBO9781139173582 Covington, M. (1998). *The will to learn: A guide for motivating young people*. New York, NY: Cambridge University Press.

Covington, M. V., & Omelich, C. L. (1979). Effort: The double-edged sword in school achievement. *Journal of Educational Psychology*, *71*, 169–182. 10.1037/0022-0663.71.2.169

Covington, M. V., & Omelich, C. L. (1984). An empirical examination of Wiener's critique of attribution research. *Journal of Educational Psychology*, *76*, 1214–1225. 10.1037/0022-0663.76.6.1214

Craven, R. G., Marsh, H. W., & Debus, R. (1991). Effects of internally focused feedback and attributional feedback on the enhancement of academic self-concept. *Journal of Educational Psychology*, *83*, 17–27. 10.1037/0022-0663.83.1.17

Diener, C. I., & Dweck, C. S. (1978). An analysis of learned helplessness: Continuous changes in performance, strategy and achievement cognitions following failure. *Journal of Personality and Social Psychology*, *36*, 451–462. 10.1037/0022-3514.36.5.451

Dweck, C. S. (1991). Self-theories and goals: Their role in motivation, personality, and

development. In R. A.Dienstbier (Ed), Perceptions on motivation: Nebraska Symposium on

Motivation. Vol 38. Lincoln, NE: University of Nebraska Press.

Dweck, C. S. (2006). Mindset. New York, NY: Random House.

Dweck, C. S., & Leggett, E. L. (1988). A social-cognitive approach to motivation and personality. *Psychological Review*, *95*, 256–273. 10.1037/0033-295X.95.2.256

Eccles, J. S. (2009). Who am I and what am I going to do with my life? Personal and collective identities as motivators of action. *Educational Psychologist*, *44*, 78–89. 10.1080/00461520902832368

Elliot, A. J., Murayama, K., & Pekrun, R. (2011). A 3 × 2 achievement goal model. *Journal of Educational Psychology*, *103*, 632–648. 10.1037/a0023952

Else-Quest, N. M., Hyde, J. S., & Linn, M. C. (2010). Cross-national patterns of gender differences in mathematics: A meta-analysis. *Psychological Bulletin*, *136*, 103–127. 10.1037/a0018053

Enders, C. K. (2010). *Applied missing data analysis*. New York, NY: Guilford Press. Frenzel, A. C., Goetz, T., Pekrun, R., & Watt, H. M. G. (2010). Development of mathematics

interest in adolescence: Influences of gender, family, and school context. *Journal of Research on Adolescence*, 20, 507–537. 10.1111/j.1532-7795.2010.00645.x

Frenzel, A. C., Pekrun, R., Dicke, A. L., & Goetz, T. (2012). Beyond quantitative decline: Conceptual shifts in adolescents' development of interest in mathematics. *Developmental Psychology*, 48, 1069–1082. 10.1037/a0026895

Goetz, T., Frenzel, A. C., Hall, N. C., & Pekrun, R. (2008). Antecedents of academic emotions: Testing the internal/external frame of reference model for academic

enjoyment. Contemporary Educational Psychology, 33, 9-33.

10.1016/j.cedpsych.2006.12.002

Goldman, A. D., & Penner, A. M. (2014). Exploring international gender differences in mathematics self-concept *International Journal of Adolescence and Youth*. Advance online publication. 10.1080/02673843.2013.847850

Graham, J. W. (2009). Missing data analysis: Making it work in the real world. *Annual Review of Psychology*, *60*, 549–576. 10.1146/annurev.psych.58.110405.085530

Guay, F., Larose, S., & Boivin, M. (2004). Academic self-concept and educational attainment level: A ten-year longitudinal study. *Self and Identity*, *3*, 53–68. 10.1080/13576500342000040

Guay, F., Marsh, H. W., & Boivin, M. (2003). Academic self-concept and academic achievement: A developmental perspective on their causal ordering. *Journal of Educational Psychology*, 95, 124–136. 10.1037/0022-0663.95.1.124

Guo, J., Marsh, H. W., Morin, A. J. S., Parker, P., & Kaur, G. (2015). Directionality of the associations of high school expectancy-value, aspirations, and attainment: A longitudinal study. *American Educational Research Journal*, *52*, 371–402. 10.3102/0002831214565786 Hattie, J. (2012). *Visible learning for teachers: Maximizing impact on learning*. New York, NY: Routledge.

Hedeker, D., & Gibbons, R. D. (2006). *Wiley series in probability and statistics. Longitudinal data analysis.* Hoboken, NJ: Wiley-Interscience.

Hu, L., & Bentler, P. M. (1999). Cutoff criteria for fit indexes in covariance structure analysis: Conventional criteria versus new alternatives. *Structural Equation Modeling*, *6*, 1–55. 10.1080/10705519909540118

Huang, C. (2011). Self-concept and academic achievement: A meta-analysis of longitudinal relations. *Journal of School Psychology*, *49*, 505–528. 10.1016/j.jsp.2011.07.001

Jagacinski, C. M., & Nicholls, J. G. (1990). Reducing effort to protect perceived ability: They'd do it but I wouldn't. *Journal of Educational Psychology*, 82, 15–21. 10.1037/0022-0663.82.1.15

Jeličić, H., Phelps, E., & Lerner, R. M. (2009). Use of missing data methods in longitudinal studies: The persistence of bad practices in developmental psychology. *Developmental Psychology*, *45*, 1195–1199. 10.1037/a0015665

Jöreskog, K. G. (1979). Statistical estimation of structural models in longitudinal investigations. In J. R.Nesselroade & B.Baltes (Eds.), *Longitudinal research in the study of behavior and development* (pp. 303–351). New York, NY: Academic Press. Kenny, D. A. (1979). *Correlation and causality*. New York, NY: Wiley.

Klein, A., & Moosbrugger, H. (2000). Maximum likelihood estimation of latent interaction effects with the LMS method. *Psychometrika*, 65, 457–474. 10.1007/BF02296338 Levpušček, M. P., Zupančič, M., & Sočan, G. (2013). Predicting achievement in mathematics in adolescent students: The role of individual and social factors. *The Journal of Early*

Adolescence, 33, 523–551. 10.1177/0272431612450949

Little, T. D., Preacher, K. J., Selig, J. P., & Card, N. A. (2007). New developments in latent variable panel analyses of longitudinal data. *International Journal of Behavioral Development*, *31*, 357–365. 10.1177/0165025407077757

Marsh, H. W. (1984). Relations among dimensions of self-attribution, dimensions of selfconcept, and academic achievements. *Journal of Educational Psychology*, *76*, 1291–1308. 10.1037/0022-0663.76.6.1291

Marsh, H. W. (1987). The big-fish-little-pond effect on academic self-concept. *Journal of Educational Psychology*, *79*, 280–295. 10.1037/0022-0663.79.3.280

Marsh, H. W. (1989). Age and sex effects in multiple dimensions of self-concept: Preadolescence to Early-adulthood. *Journal of Educational Psychology*, *81*, 417–430. 10.1037/0022-0663.81.3.417

Marsh, H. W. (1990). The causal ordering of academic self-concept and academic achievement: A multiwave, longitudinal panel analysis. *Journal of*

Educational Psychology, 82, 646–656. 10.1037/0022-0663.82.4.646

Marsh, H. W. (2007a). Application of confirmatory factor analysis and structural equation modeling in sport and exercise psychology. In G.Tenenbaum & R. C.Eklund

(Eds.), *Handbook of sport psychology* (3rd ed., pp. 774–798). Hoboken, NJ: Wiley. 10.1002/9781118270011.ch35

Marsh, H. W. (2007b). *Self-concept theory, measurement and research into practice: The role of self-concept in educational psychology*. Leicester, UK: British Psychological Society. Marsh, H. W. (2016). Cross-cultural generalizability of year in school effects: Negative effects of acceleration and positive effects of retention on academic self-concept. *Journal of Educational Psychology*, *108*, 256–273. 10.1037/edu0000059

Marsh, H. W., Balla, J. R., & Hau, K. T. (1996). An evaluation of incremental fit indices: A clarification of mathematical and empirical processes. In G. A.Marcoulides & R.

E.Schumacker (Eds.), *Advanced structural equation modeling techniques* (pp. 315–353). Hillsdale, NJ: Erlbaum. Marsh, H. W., Byrne, B. M., & Yeung, A. S. (1999). Causal ordering of academic selfconcept and achievement: Reanalysis of a pioneering study and . . .*Educational Psychologist*, *34*, 155–167. 10.1207/s15326985ep3403_2

Marsh, H. W., Cairns, L., Relich, J., Barnes, J., & Debus, R. L. (1984). The relationship between dimensions of self-attribution and dimensions of self-concept. *Journal of Educational Psychology*, *76*, 3–32. 10.1037/0022-0663.76.1.3

Marsh, H. W., & Craven, R. G. (2006). Reciprocal effects of self-concept and performance from a multidimensional perspective. Beyond seductive pleasure and unidimensional perspectives. *Perspectives on Psychological Science*, *1*, 133–163. 10.1111/j.1745-6916.2006.00010.x

Marsh, H. W., Craven, R. G., Hinkley, J. W., & Debus, R. L. (2003). Evaluation of the bigtwo-factor theory of academic motivation orientations: An evaluation of jingle-jangle fallacies. *Multivariate Behavioral Research*, *38*, 189–224. 10.1207/S15327906MBR3802_3 Marsh, H. W., & Hau, K.-T. (1996). Assessing goodness of fit: Is parsimony always desirable?*Journal of Experimental Education*, *64*, 364–390. 10.1080/00220973.1996.10806604

Marsh, H. W., Hau, K.-T., Artelt, C., Baumert, J., & Peschar, J. L. (2006). OECD's brief self-report measure of educational psychology's most useful affective constructs: Cross-cultural, psychometric comparisons across 25 countries. *International Journal of Testing*, *6*, 311–360. 10.1207/s15327574ijt0604_1

Marsh, H. W., Hau, K.-T., & Grayson, D. (2005). Goodness of fit evaluation in structural equation modeling. In A.Maydeu-Olivares & J.McArdle (Eds.), *Psychometrics: A Festschrift to Roderick P. McDonald* (pp. 275–340). Hillsdale, NJ: Erlbaum.

Marsh, H. W., Hau, K.-T., & Wen, Z. (2004). In search of golden rules: Comment on hypothesis testing approaches to setting cutoff values for fit indices and dangers in overgeneralizing Hu & Bentler's (1999) findings. *Structural Equation Modeling*, *11*, 320–341. 10.1207/s15328007sem1103_2

Marsh, H. W., Kuyper, H., Seaton, M., Parker, P. D., Morin, A. J. S., Möller, J., &

Abduljabbar, A. S. (2014). Dimensional comparison theory: An extension of the

internal/external frame of reference effect on academic self-concept

formation. Contemporary Educational Psychology, 39, 326–341.

10.1016/j.cedpsych.2014.08.003

Marsh, H. W., Lüdtke, O., Nagengast, B., Trautwein, U., Abduljabbar, A. S., Abdelfattah, F., & Jansen, M., (2015). Dimensional comparison theory: Paradoxical relations between self-

beliefs and achievements in multiple domains. *Learning and Instruction*, *35*, 16–32. 10.1016/j.learninstruc.2014.08.005

Marsh, H. W., & Martin, A. J. (2011). Academic self-concept and academic achievement: Relations and causal ordering. *British Journal of Educational Psychology*, *81*, 59–77. 10.1348/000709910X503501

Marsh, H. W., Martin, A. J., Yeung, A. S., & Craven, R. G. (in press). Competence selfperceptions: A cornerstone of achievement motivation and the positive **psychology**movement. In A. J.Elliot (Ed.), *Handbook of competence and motivation*. New York, NY: Guilford Press.

Marsh, H. W., Morin, A. J. S., Parker, P. D., & Kaur, G. (2014). Exploratory structural equation modeling: An integration of the best features of exploratory and confirmatory factor analysis. *Annual Review of Clinical Psychology*, *10*, 85–110. 10.1146/annurev-clinpsy-032813-153700

Marsh, H. W., Muthén, B., Asparouhov, T., Lüdtke, O., Robitzsch, A., Morin, A. J. S., & Trautwein, U. (2009). Exploratory structural equation modeling, integrating CFA and EFA: Application to students' evaluations of university teaching. *Structural Equation Modeling*, *16*, 439–476. 10.1080/10705510903008220

Marsh, H. W., & O'Mara, A. (2008). Reciprocal effects between academic self-concept, selfesteem, achievement, and attainment over seven adolescent years: Unidimensional and multidimensional perspectives of self-concept. *Personality and*

Social Psychology Bulletin, 34, 542–552. 10.1177/0146167207312313

Marsh, H. W., & O'Mara, A. J. (2010). Long-term total negative effects of school-average ability on diverse educational outcomes: Direct and indirect effects of the big-fish-little-pond effect. *Zeitschrift für Pädagogische Psychologie/German Journal of*

Educational Psychology, 24, 51–72.

Marsh, H. W., Pekrun, R., Parker, P. D., Murayama, K., Guo, J., Dicke, T., & Lichtenfeld, S. (in press). Long-term positive effects of repeating a year in school: Six-year longitudinal study of self-beliefs, anxiety, social relations, school grades, and test scores. *Journal of Educational Psychology*.

Marsh, H. W., Seaton, M., Trautwein, U., Lüdtke, O., Hau, K. T., O'Mara, A. J., & Craven, R. G. (2008). The big-fish-little-pond-effect stands up to critical scrutiny: Implications for theory, methodology, and future research. *Educational Psychology Review*, *20*, 319–350. 10.1007/s10648-008-9075-6

Marsh, H. W., Trautwein, U., Lüdtke, O., Köller, O., & Baumert, J. (2005). Academic selfconcept, interest, grades, and standardized test scores: Reciprocal effects models of causal ordering. *Child Development*, *76*, 397–416. 10.1111/j.1467-8624.2005.00853.x Marsh, H. W., Wen, Z., & Hau, K. T. (2004). Structural equation models of latent interactions: Evaluation of alternative estimation strategies and indicator construction. *Psychological Methods*, *9*, 275–300. 10.1037/1082-989X.9.3.275 Marsh, H. W., Wen, Z., Hau, K. T., & Nagengast. (2013). Structural equation models of latent interaction and quadratic effects. In G.Hancock & R.Mueller (Eds.), *Structural equation modeling: A second course* (2nd ed., pp. 267–308). New York, NY: Information Age.

Marsh, H. W., & Yeung, A. S. (1997). Coursework selection: The effects of academic selfconcept and achievement. *American Educational Research Journal*, *34*, 691–720. 10.3102/00028312034004691

Marshall, S. L., Parker, P. D., Ciarrochi, J., & Heaven, P. C. L. (2014). Is self-esteem a cause or consequence of social support? A 4-year longitudinal study. *Child Development*, 85, 1275–1291. 10.1111/cdev.12176

Martin, A. J. (2010). *Building classroom success: Eliminating academic fear and failure*. New York, NY: Continuum International.

Martin, A., Marsh, H. W., & Debus, R. (2001). Self-handicapping and defensive pessimism: Exploring a model of predictors and outcomes from a self-protection perspective. *Journal of Educational Psychology*, *93*, 87–102. 10.1037/0022-0663.93.1.87

McMillan, J. H., Myran, S., & Workman, D. (2002). Elementary teachers' classroom assessment and grading practices. *The Journal of Educational Research*, *95*, 203–213. 10.1080/00220670209596593

Meredith, W. (1993). Measurement invariance, factor analysis and factorial invariance. *Psychometrika*, *58*, 525–543. 10.1007/BF02294825

Millsap, R. E. (2011). *Statistical approaches to measurement invariance*. New York, NY: Routledge.

Möller, J., Pohlmann, B., Köller, O., & Marsh, H. W. (2009). Meta-analytic path analysis of the internal/external frame of reference model of academic achievement and academic selfconcept. *Review of Educational Research*, *79*, 1129–1167. 10.3102/0034654309337522 Möller, J., Retelsdorf, J., Köller, O., & Marsh, H. W. (2011). The reciprocal internal/external frame of reference model: An integration of models of relations between academic achievement and self-concept. *American Educational Research Journal*, 48, 1315–1346. 10.3102/0002831211419649

Mueller, C. M., & Dweck, C. S. (1998). Praise for intelligence can undermine children's motivation and performance. *Journal of Personality and Social Psychology*, 75, 33–52. 10.1037/0022-3514.75.1.33

Murayama, K., Pekrun, R., Lichtenfeld, S., & Vom Hofe, R. (2013). Predicting long-term growth in students' mathematics achievement: The unique contributions of motivation and cognitive strategies. *Child Development*, *84*, 1475–1490. 10.1111/cdev.12036 Murayama, K., Pekrun, R., Suzuki, M., Marsh, H. W., & Lichtenfeld, S. (in press). Don't aim too high for your kids: Parental over-aspiration undermines students' learning in

mathematics. Journal of Personality and Social Psychology.

Muthén, L. K., & Muthén, B. (2008–2014). *Mplus user's guide*. Los Angeles, CA: Author. Nagengast, B., & Marsh, H. W. (2013). Motivation and engagement in science around the globe: Testing measurement invariance with multigroup SEMs across 57 countries using PISA 2006. In L.Rutkowski, M.von Davier, & D.Rutkowski (Eds.), *A handbook of international large–scale assessment data analysis* (pp. 317–344). Boca Raton, FL: Chapman & Hall/CRC Press.

Nagengast, B., Marsh, H. W., Scalas, L. F., Xu, M. K., Hau, K.-T., & Trautwein, U. (2011). Who took the "x" out of expectancy-value theory? A psychological mystery, a substantivemethodological synergy, and a cross-national generalization. *Psychological Science*, 22, 1058–1066. 10.1177/0956797611415540

Nicholls, J. G. (1976). Effort is virtuous, but it's better to have ability: Evaluative responses to perceptions of effort and ability. *Journal of Research in Personality*, *10*, 306–315. 10.1016/0092-6566(76)90020-9

Nicholls, J. G. (1978). The development of the concepts of effort and ability, perception of academic attainment, and the understanding that difficult tasks require more ability. *Child Development*, *49*, 800–814. 10.2307/1128250

Nicholls, J. G. (1979). Quality and equality in intellectual development: The role of motivation in education. *American Psychologist*, *34*, 1071–1084. 10.1037/0003-066X.34.11.1071

Nicholls, J. G. (1984). Achievement motivation: Conceptions of ability, subjective experience, task choice, and performance. *Psychological Review*, *91*, 328–346. 10.1037/0033-295X.91.3.328

Nicholls, J. G. (1989). *The competitive ethos and democratic education*. Cambridge, MA: Harvard University Press.

OECD. (2015). *The ABC of gender equality in education: Aptitude, behaviour, confidence, PISA*. Paris, France: Author.

O'Mara, A. J., Marsh, H. W., Craven, R. G., & Debus, R. (2006). Do self-concept interventions make a difference? A synergistic blend of construct validation and meta-analysis. *Educational Psychologist*, *41*, 181–206. 10.1207/s15326985ep4103_4

Parker, P. D., Marsh, H. W., Ciarrochi, J., Marshall, S., & Abduljabbar, A. S. (2014). Juxtaposing math self-efficacy and self-concept as predictors of long-term achievement outcomes. *Educational Psychology*, *34*, 29–48. 10.1080/01443410.2013.797339

Pekrun, R. (1993). Facets of students' academic motivation: A longitudinal expectancy-value approach. In M.Maehr & P.Pintrich (Eds.), *Advances in motivation and achievement*, 8 (pp. 139–189). Greenwich, CT: JAI Press.

Pekrun, R. (2006). The control-value theory of achievement emotions: Assumptions, corollaries, and implications for educational research and practice. *Educational Psychology Review*, *18*, 315–341. 10.1007/s10648-006-9029-9

Pekrun, R., Lichtenfeld, S., Marsh, H. W., Murayama, K., & Goetz, T. (in press). Achievement emotions and academic performance: Longitudinal models of reciprocal effects. *Child Development*.

Pekrun, R., vom Hofe, R., Blum, W., Frenzel, A. C., Goetz, T., & Wartha, S. (2007). Development of mathematical competencies in adolescence: The PALMA longitudinal study. In M.Prenzel (Ed.), *Studies on the educational quality of schools* (pp. 17–37). Münster, Germany: Waxmann.

Piaget, J. (1952). *The origins of intelligence in children* (M.Cook, Trans.). New York, NY: WW Norton. 10.1037/11494-000

Pinxten, M., De Fraine, B., Van Damme, J., & D'Haenens, E. (2010). Causal ordering of academic self-concept and achievement: Effects of type of achievement measure. *British Journal of Educational Psychology*, 80, 689–709. 10.1348/000709910X493071

Pinxten, M., Marsh, H. W., De Fraine, B., Van Den Noortgate, W., & Van Damme, J. (2014).
Enjoying mathematics or feeling competent in mathematics? Reciprocal effects on
mathematics achievement and perceived math effort expenditure. *British Journal of Educational Psychology*, 84, 152–174. 10.1111/bjep.12028

Ryan, R. M., & Deci, E. L. (2000). Self-determination theory and the facilitation of intrinsic motivation, social development, and well-being. *American Psychologist*, *55*, 68–78. 10.1037/0003-066X.55.1.68

Salili, F., & Hau, K.-T. (1994). The effect of teachers' evaluative feedback on Chinese students' perception of ability: A cultural and situational analysis. *Educational Studies*, *20*, 223–236. 10.1080/0305569940200206

Schorr, L. B. (2016). *Reconsidering evidence: What it means and how we use it*. Retrieved from Stanford Social Innovation Review

website: http://ssir.org/articles/entry/reconsidering_evidence_what_it_means_and_how_we_u se_it

Sinha, S. K., Laird, N. M., & Fitzmaurice, G. M. (2010). Multivariate logistic regression with incomplete covariate and auxiliary information. *Journal of Multivariate Analysis*, *101*, 2389–2397. 10.1016/j.jmva.2010.06.010

Trautwein, U., Lüdtke, O., Marsh, H. W., & Nagy, G. (2009). Within-school social comparison: How students perceive the standing of their class predicts academic self-concept. *Journal of Educational Psychology*, *101*, 853–866. 10.1037/a0016306

Trautwein, U., Lüdtke, O., Roberts, B. W., Schnyder, I., & Niggli, A. (2009). Different forces, same consequence: Conscientiousness and competence beliefs are independent predictors of academic effort and achievement. *Journal of Personality and Social Psychology*, *97*, 1115–1128. 10.1037/a0017048

Trautwein, U., Marsh, H. W., Nagengast, B., Lüdtke, O., Nagy, G., & Jonkmann, K. (2012). Probing for the multiplicative term in modern expectancy–value theory: A latent interaction modeling study. *Journal of Educational Psychology*, *104*, 763–777. 10.1037/a0027470 Trautwein, U., Schnyder, I., Niggli, A., Neumann, M., & Lüdtke, O. (2009). Chameleon effects in homework research: The homework-achievement association depends on the measures used and the level of analysis chosen. *Contemporary Educational Psychology*, *34*, 77–88. 10.1016/j.cedpsych.2008.09.001

Valentine, J. C., DuBois, D. L., & Cooper, H. (2004). The relation between self-beliefs and academic achievement: A meta-analytic review. *Educational Psychologist*, *39*, 111–133. 10.1207/s15326985ep3902_3

Vallerand, R. J. (2015). *The psychology of passion: A dualistic model*. New York, NY: Oxford University Press. 10.1093/acprof:oso/9780199777600.001.0001

Vandenberg, R. J., & Lance, C. E. (2000). A review and synthesis of the measurement invariance literature: Suggestions, practices, and recommendations for organizational research. *Organizational Research Methods*, *3*, 4–70. 10.1177/109442810031002 vom Hofe, R., Kleine, M., Blum, W., & Pekrun, R. (2005). On the role of "Grundvorstellungen" for the development of mathematical literacy. First results of the longitudinal study PALMA. *Mediterranean Journal for Research in Mathematics Education*, *4*, 67–84.

vom Hofe, R., Pekrun, R., Kleine, M., & Götz, T. (2002). Projekt zur Analyse der
Leistungsentwicklung in Mathematik (PALMA): Konstruktion des Regensburger
Mathematikleistungstests für 5.-10. Klassen [Project for the Analysis of Learning and
Achievement in Mathematics (PALMA): Development of the Regensburg Mathematics
Achievement Test for Grades 5 to 10]. *Zeitschrift fur Padagogik*, 45, 83–100.
Widaman, K. F., Ferrer, E., & Conger, R. D. (2010). Factorial invariance within longitudinal
structural equation models: Measuring the same construct across time. *Child Development Perspectives*, 4, 10–18. 10.1111/j.1750-8606.2009.00110.x
Wouters, S., Colpin, H., Van Damme, J., & Verschueren, K. (2015). Endorsing achievement

concept. Educational Psychology, 35, 252-270. 10.1080/01443410.2013.822963

Wu, M. L., Adams, R. J., Wilson, M. R., & Haldane, S. A. (2007). ACER ConQuest Version2.0: Generalised item response modeling software [Computer software]. Camberwell,Australia: Australian Council for Educational Research.